



# **Cambridge International Examinations**

Cambridge International General Certificate of Secondary Education

CANDIDATE NAME			
CENTRE NUMBER		CANDIDATE NUMBER	
CHEMISTRY			0620/61
Paper 6 Alterna	tive to Practical	Oct	ober/November 2017
			1 hour
Candidates answer on the Question Paper.			

#### **READ THESE INSTRUCTIONS FIRST**

No Additional Materials are required.

Write your Centre number, candidate number and name on all the work you hand in.

Write in dark blue or black pen.

You may use an HB pencil for any diagrams or graphs.

Do not use staples, paper clips, glue or correction fluid.

DO **NOT** WRITE IN ANY BARCODES.

Answer all questions.

Electronic calculators may be used.

You may lose marks if you do not show your working or if you do not use appropriate units.

At the end of the examination, fasten all your work securely together.

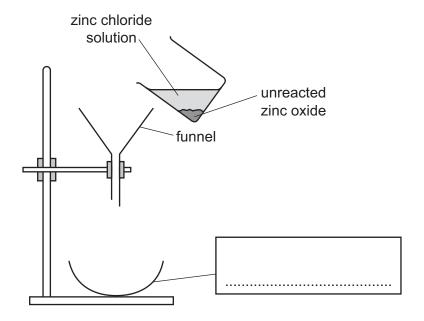
The number of marks is given in brackets [ ] at the end of each question or part question.

The syllabus is approved for use in England, Wales and Northern Ireland as a Cambridge International Level 1/Level 2 Certificate.

This document consists of 8 printed pages.



**1** A student reacted dilute hydrochloric acid with zinc oxide to prepare zinc chloride solution. The diagram shows part of the procedure.



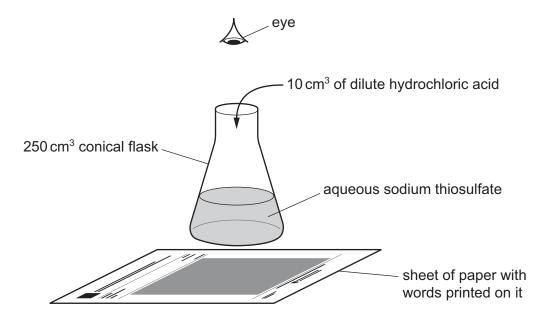
(a)	Cor	riplete the box to name the apparatus.	ָון.
(b)	Wh	ich of the reactants was in excess?	
			[1]
(c)	(i)	Name the separation process this apparatus is used for.	
	(ii)	Suggest why this apparatus would <b>not</b> work.	[1]
			[1]
(d)	Des	scribe how crystals of zinc chloride could be obtained from the zinc chloride solution.	
			[3]

[Total: 7]

© UCLES 2017 0620/61/O/N/17

2 A student investigated the rate of reaction between dilute hydrochloric acid and aqueous sodium thiosulfate. When these chemicals react they form a precipitate which makes the solution go cloudy. The formation of this precipitate can be used to show how fast the reaction proceeds.

Five experiments were carried out using the apparatus shown.



### Experiment 1

- Using a measuring cylinder, 50 cm³ of aqueous sodium thiosulfate were poured into a conical flask. The initial temperature of the solution was measured. The conical flask was placed on a sheet of paper with words printed on it.
- Using a measuring cylinder, 10 cm<sup>3</sup> of dilute hydrochloric acid were added to the solution in the conical flask and a stopclock was started.
- The time taken for the printed words to disappear from view was measured.
- The final temperature of the mixture was measured.

#### Experiment 2

- Using a measuring cylinder, 50 cm<sup>3</sup> of aqueous sodium thiosulfate were poured into a conical flask. The solution was heated to about **30 °C** and the temperature was measured. The conical flask was placed on a sheet of paper with words printed on it.
- Using a measuring cylinder, 10 cm³ of dilute hydrochloric acid were added to the solution in the conical flask and a stopclock was started.
- The time taken for the printed words to disappear from view was measured.
- The final temperature of the mixture was measured.

#### Experiment 3

• Experiment 2 was repeated but the 50 cm³ of aqueous sodium thiosulfate were heated to about 40 °C before adding the dilute hydrochloric acid.

## Experiment 4

• Experiment 2 was repeated but the 50 cm<sup>3</sup> of aqueous sodium thiosulfate were heated to about **50 °C** before adding the dilute hydrochloric acid.

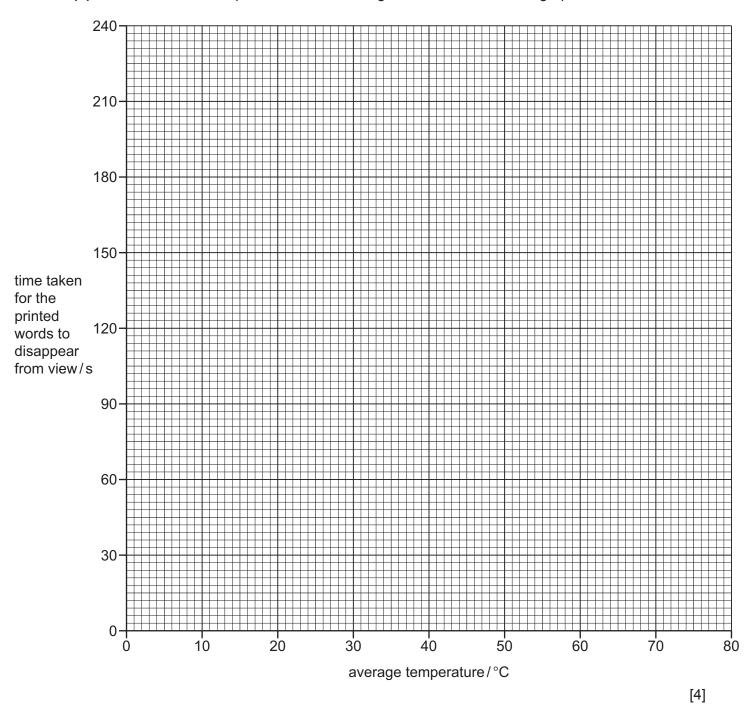
#### Experiment 5

• Experiment 2 was repeated but the 50 cm³ of aqueous sodium thiosulfate were heated to about **60 °C** before adding the dilute hydrochloric acid.

(a) Calculate the average temperatures and record them in the table. Use the stopclock diagrams to record the times in the table.

experiment number	initial temperature of the solution/°C	final temperature of the mixture/°C	average temperature /°C	stopclock diagram	time taken for the printed words to disappear from view/s
1	19	17		seconds 0 45 15 15 minutes	
2	32	30		45 15 5 15	
3	42	40		45 15 5 15	
4	54	52		45 15 5 15	
5	65	61		45 15 15 15	

**(b)** Plot the results of Experiments 1–5 on the grid. Draw a smooth line graph.



(c) From your graph, deduce the time taken for the printed words to disappear from view when Experiment 2 was repeated at an initial temperature of 73 °C. The final temperature of the mixture was 71 °C.

Show clearly on the grid how you worked out your answer.

.....[3]

(d) Sketch on the grid the graph you would expect if all of the experiments were repeated using a more dilute solution of aqueous sodium thiosulfate. [1]

(e)	(i)	In which experiment, 1, 2, 3, 4 or 5, was the rate of reaction greatest?	
		[1	]
(	(ii)	Explain, in terms of particles, why the rate of reaction was greatest in this experiment.	
		[2	ː]
(f)	Sug	gest and explain the effect on the results of using	
	(i)	a burette to measure the volumes,	
		[2	<u>'</u> ]
(	(ii)	a 100 cm³ conical flask instead of a 250 cm³ conical flask.	
		[2	<u>']</u>
		[Total: 18	3]

**3** Two solid salts, **F** and **G**, were analysed. Solid **F** was iron(III) nitrate. Tests were carried out on each solid.

#### tests on solid F

Complete the expected observations.

Solid  $\mathbf{F}$  was dissolved in distilled water to produce solution  $\mathbf{F}$ . Solution  $\mathbf{F}$  was divided into three equal portions in three test-tubes.

(a)	(i)	A few drops of aqueous sodium hydroxide were added to the first portion of solution <b>F</b> u a change was seen.	ntil
		observations	[2]
	(ii)	An excess of aqueous sodium hydroxide was then added to the mixture from (a)(i).	
		observations	[1]
(b)		excess of aqueous ammonia was added to the second portion of solution ${f F}$ until a chans seen.	ge
	obs	ervations	[1]
(c)		minium foil and aqueous sodium hydroxide were added to the third portion of solution e mixture was heated and the gas which was produced was tested.	F.
	test	for gas	
	test	result	 [2]
(d)	ldei	ntify the gas produced in <b>(c)</b> .	r—1
			[1]

## tests on solid G

Tests were carried out and the following observations made.

tests on solid <b>G</b>	observations
test 1	
A flame test was carried out on solid <b>G</b> .	red colour
test 2	
Dilute nitric acid was added to solid <b>G</b> .	rapid effervescence
The gas produced was passed through limewater.	limewater turned milky

(e)	Identify solid G.	
		[2]

Iron, tin and zinc all react with dilute hydrochloric acid to produce hydrogen. Plan an experiment to determine the order of reactivity of iron, tin and zinc. You are provided with powdered samples of the metals and common laboratory apparatus.
[6

[Total: 6]

Permission to reproduce items where third-party owned material protected by copyright is included has been sought and cleared where possible. Every reasonable effort has been made by the publisher (UCLES) to trace copyright holders, but if any items requiring clearance have unwittingly been included, the publisher will be pleased to make amends at the earliest possible opportunity.

To avoid the issue of disclosure of answer-related information to candidates, all copyright acknowledgements are reproduced online in the Cambridge International Examinations Copyright Acknowledgements Booklet. This is produced for each series of examinations and is freely available to download at www.cie.org.uk after the live examination series.

Cambridge International Examinations is part of the Cambridge Assessment Group. Cambridge Assessment is the brand name of University of Cambridge Local Examinations Syndicate (UCLES), which is itself a department of the University of Cambridge.

4